

customisation guide usa

Let's make it unique

We enjoy working with you. You know what you want. We bring our experience. Together, we create something special.

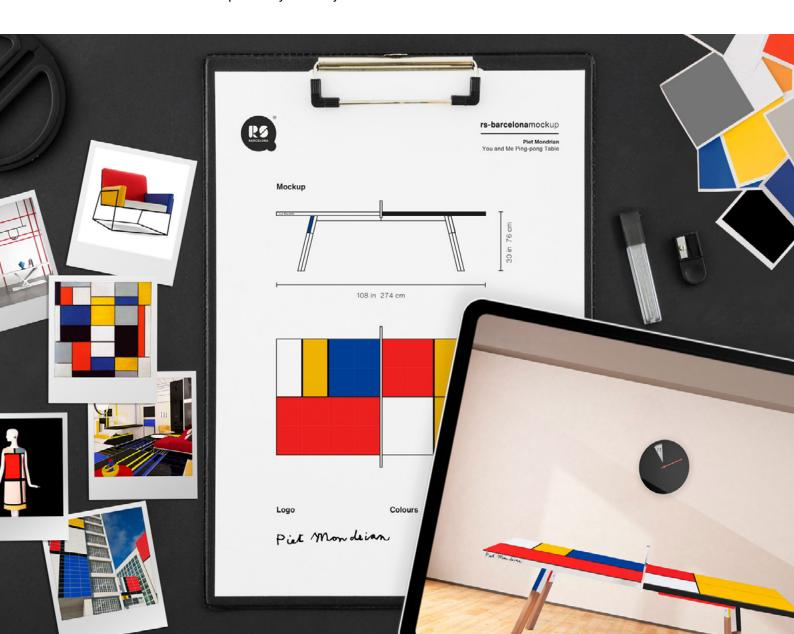
Attention to detail. To make your product even more special, we can fully customise it for you.

Our manufacturing and warehouse team controls the entire production process, which means we can modify all the products in our collection, adapting them to your projects and needs, or (and why not?) to your whims.

We enjoy working with our customers and collaborators. Because together we can create that special concept, that bespoke item you're looking for.

A corporate colour; a longer table or one with higher legs; a springier cushion; or simply the addition of a logo. These big or little modifications are what make you feel that this product is yours and yours alone.

That it's unique. For you. For your customer.



We're designers and manufacturers

Each product is the sum of unique moments.

Like the magical encounter between craftsmanship and industrial manufacturing.

The spark of inspiration. The fledgling idea. The first rough sketches. The countless test designs on paper. The fine details of craftsmanship, the precision of industrial manufacturing and cutting-edge technology all come together.

We design in partnership with internationally renowned designers and emerging young talents. A superb blend of experienced knowhow and fresh impetus.

Years and years of metalwork experience, working hand in hand with local suppliers to come up with the best materials and the smartest solutions to manufacture our products.

Products we make ourselves. With our own hands. At our own production facilities. Products made in Barcelona.








What do you need?

We design and manufacture hardwearing products that can handle the demands of any project, while giving it a playful and friendly attitude.

We know that every project is unique, requiring specific and dedicated solutions. Contract settings demand hardwearing products that can handle sustained use and plenty of intense living. That's why we manufacture products to be used and enjoyed with no expiry date.

And if you don't find the products that fulfil your project needs, we do it for you. We can also start from scratch. All we need is a briefing session or an idea. We love challenges. So, take the plunge.

Let's work together. Make the most of the experience and knowhow of our team. We'll try to guide you and give shape to your ideas and design. If you can imagine it, we can make it for you.









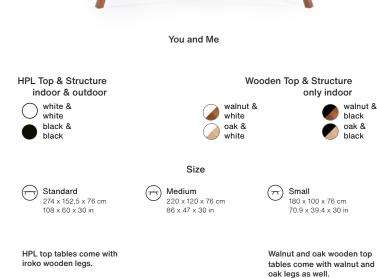





Find bellow all the steps to choose your custom ping pong table.

1 • Choose the ping pong table, size, use (indoor or outdoor), frame and top colour.





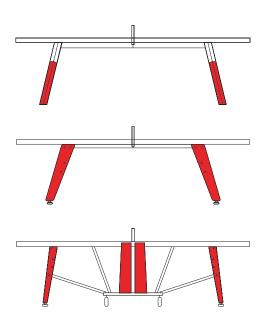


Find below the Ping pong table customisation options. These options have an extra cost informed as follows.

2. Legs

Change the iroko wood of the legs to walnut, oak or painted wood (lacquered or stained).

The HPL top tables always come with iroko wooden legs.



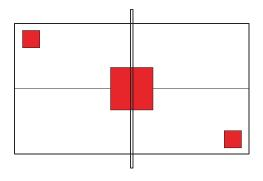
You and Me		À 715
Walnut Oak Lacquered or stained	YMLEGS\ YMLEGS\ YMLEGCOI	K- CST
RS Stationary		
Walnut Oak Lacquered or stained	RSSLEGSV RSSLEGSV RSSLEGCOL	K- CST
RS Folding		\$ 1,35
Walnut Oak Lacquered or stained	RSFLEGS\ RSFLEGS\ RSFLEGCOL	K- CST
walnut	oak	painted or

3. Top

3.1. Vinyl Logo

Include your logo on the field.
Only for HPL top (not for wooden ones).








Find below the Ping pong table customisation options. These options have an extra cost informed as follows.

3.2. Printed vinyl on top


Choose a specific Pantone colour, a pattern or an image that you want to fully cover the HPL top. (Design must be previously approved by RS Barcelona)



4. Frame

4.1. Choose a colour from the RS-Barcelona chart for the body and the legs frame.

The net brackets will be painted with the chosen colour as well.



4.2. Choose any specific RAL colour (subject to colour availability).

The net brackets will be painted with the chosen colour as well.

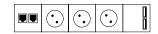


5. Power options

Choose the power connection and colour that you want. Only available for You and Me Standard size.

European Socket

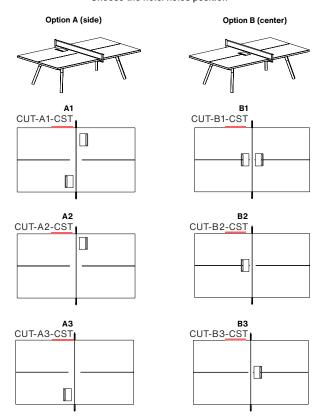
Simon 400 2 data switch + 3 sockets + 2 USB 3.0 hub



Coverplate Colour




Choose the hole/holes position*



^{*}It's not possible to locate the desktop data power in lower drawer area.

Hole + desktop data power.


Holder box included. The power cable to wall connection is not included.



RS-Barcelona Colour Chart

The colours and textures used by RS Barcelona express timelessness and harmony. With striking purity and sensuality, they enhance the beauty of our items, allowing you to combine tones and create your own colour palette.

Metal



RS-Barcelona Colour Chart

Wood & HPL











Iroko Wood





Green HPL



Green Indoor

Product Customisation Terms and Conditions

- · All orders must be confirmed in written form with the product customization form filled.
- · Customer must provide all images/logos in a vectorized format (.ai or .eps).
- · Customer must have the appropriated authorization of use for the images/logos provided.
- RS Barcelona will not be responsible for penalties derived from copyrights.
- Lead time for this kind of customised products is 4-8 weeks from order confirmation (depending on the customisation options requested).
- SCREEN PRINT is a printing technique that allows for high resolution over small spaces.
- Each football table includes 11 players + 1 spare player per team (24 players in total). The RS MAX football table includes 28 players + 2 spare players per team (60 players in total).
- Order cancellations after 48 hours of placement will incur a cancellation fee of 10% of the order value.
- · All prices are Public Price in € and EXW Barcelona.
- · VAT is not included.

Lead time

Standard finishes (-std codes): 2-3 weeks.

Custom finished from customisation guide (-cst codes): 4-8 weeks.

Special products specially made for you (-spc codes): ask us availability and lead time.